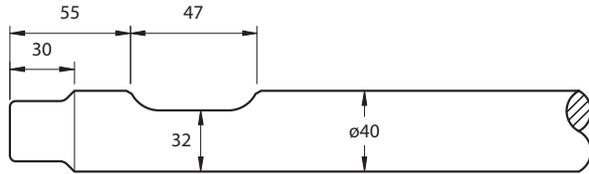


Figure No.

TYPE	WEIGHT (G)	ITEM NO.	ITEM CODE	WEIGHT (G)
------	------------	----------	-----------	------------

232

### Soosan SB10



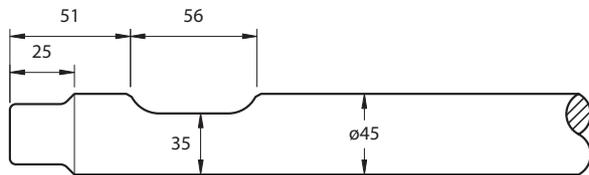
Point 450  
Chisel 450

D445-0450P  
D445-0450C

4  
4

233

### Soosan SB20



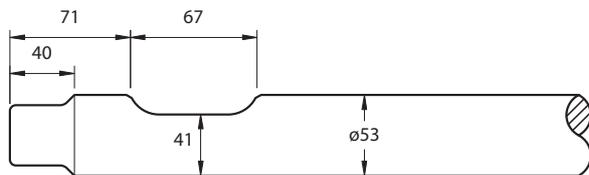
Point 500  
Chisel 500

D447-0500P  
D447-0500C

5  
5

234

### Soosan SB30



Point 570  
Chisel 570

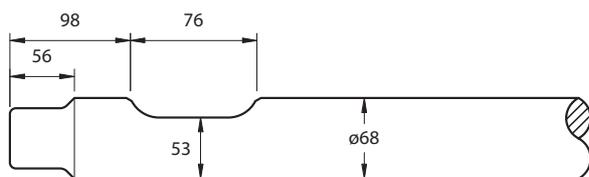
D448-0570P  
D448-0570P

8  
8

235

### Soosan SB40

Stanley MB506



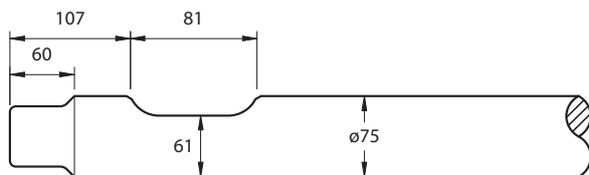
Point 710  
Chisel 710

D450-0710P  
D450-0710C

20  
20

236

### Soosan SB43



Point 800  
Chisel 800

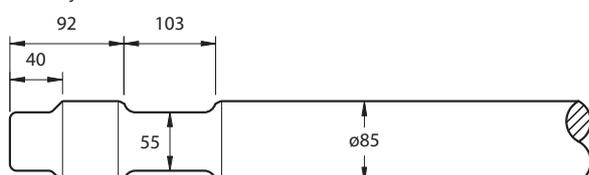
D446-0800P  
D446-0800C

24  
24

237

### Soosan SB45

Stanley MB20EX



Point 850  
Chisel 850

D451-0850P  
D451-0850C

30  
30

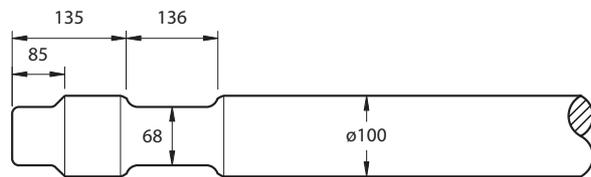
TYPE	ITEM NO.	ITEM CODE	WEIGHT (KG)
------	----------	-----------	-------------

Figure No.

238

### Soosan SB50

Stanley MB30EX



Point 1000  
Chisel 1000

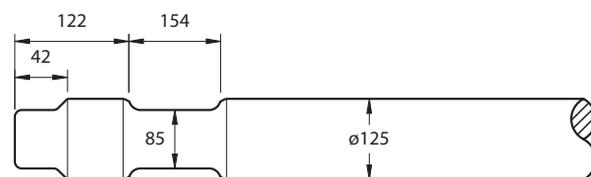
D452-1000P  
D452-1000C

55  
55

239

### Soosan SB60

Stanley MB40EX



Point 1050  
Chisel 1050

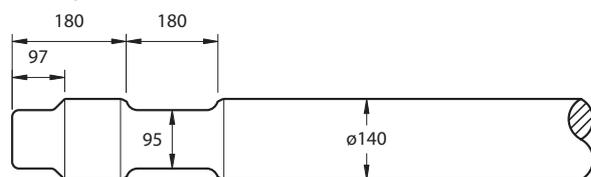
D453-1050P  
D453-1050C

98  
98

240

### Soosan SB81

Stanley MB50EX



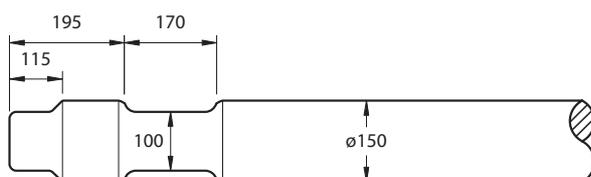
Point 1200  
Chisel 1200  
Blunt 1100

D457-1200P  
D457-1200C  
D457-1100B

125  
125  
115

241

### Soosan SB100



Point 1300  
Chisel 1300  
Blunt 1200

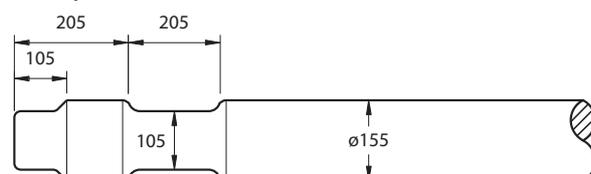
D460-1300P  
D460-1300C  
D460-1200B

178  
178  
165

242

### Soosan SB121

Stanley MB70EX



Point 1300  
Chisel 1300  
Blunt 1200

D458-1300P  
D458-1300C  
D458-1200B

190  
190  
176

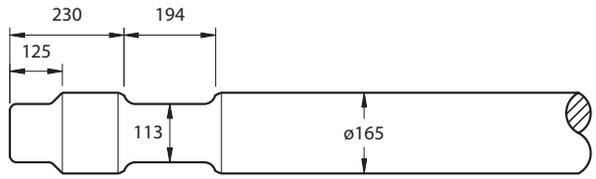
TYPE	ITEM NO.	ITEM CODE	WEIGHT (KG)
------	----------	-----------	-------------

Figure No.

243

### Soosan SB130/140

Stanley MB80EX

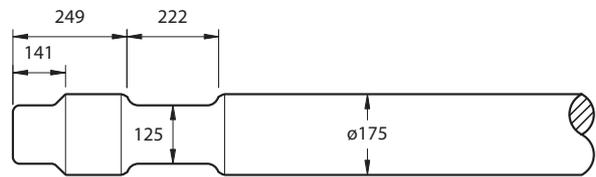


Point	1400	D449-1400P	208
Chisel	1400	D449-1400C	208
Blunt	1250	D449-1250B	186

244

### Soosan SB151

Stanley MB100EX



Point	1600	D459-1600P	300
Chisel	1600	D459-1600C	300
Blunt	1450	D459-1450B	272